# Control of Air Cooling System Based on Fuzzy Logic

#### Sukiran, Arief Marwanto, Suryani Alifah

Electrical Engineering Post Graduated Program, Sultan Agung Islamic University JI. Raya Kaligawe KM 4 Semarang, +62246583584 e-mail: sukiranst@yahoo.co.id

#### Abstract

A comfortable activity in of a room is depended on environment. Temperature and humidity is considered that greatly affect the air condition performance. This study aimed to design and built a prototype air cooling controller, namely the fan, so it can control the speed of the fan according to conditions of temperature and humidity. This research uses arduino uno R3 microcontroller and the of DHT 22 sensor to detect temperature and humidity of room and PIR sensor to detect human presence in the room. Sugeno fuzzy logic method is used to take the decision which is processed by microcontroller. That an test is done by manual calculation, matlab simulation and prototype testing. The results shows the averaged accuracy of temperature testing is 3.89%, while range is 1.99% and average humidity accuracy 3.21%, range is 2.49%. the system is able to control the fan of cooling fan autamatically accordances to the desired rules based on fuzzy logic. Therefore, a proposed prototype model is able works performed.

Keywords: PIR, DHT 22, Fuzzy, Smart Control Room

#### 1. Introduction

In line with the rapid development of technology and science, level of human activity hare also increased, however less attention an efficiency of utilization of the equipment used. Has become limitations dayly in activities, a person needs a comfortable conditions order to work with optimal. The existing air conditioning system works in accordance with the manual settings, while the condition of the room can be changed so as not in accordance with the situations needs. Thus, it is necessary to control the air conditioner which is adaptable to desired conditions.

Some of the air conditioner controllers have been made by several researchers including the air conditioner controller developed by Sadi S. and Budiawan T. [1]. The system is designed and built using the fuzzy logic method to determine the decisions to be processed by microcontroller, LM 35 sensor to detect room temperature and PIR sensor to detect human movement. This study did not detected moisturzed while humidity also affected the condition of the room.

Saputra H. [2] has developed an energy-efficient fan based on is used temperature, humidity and motion using fuzzy algorithm method. In this study, PIR sensors to detect human motions and DHT 11 sensors has read the existing temperature as input to be processed in arduino microcontroller and using the Fuzzy method is used to provide quick decisions for this situations. Accuray level of temperature and humidity is the limitation due to only and DHT 11 sensors are use.

To improve accuracy, Izzatul Islam H. [3] used DHT 22 Sensor and PIR Sensor to build Temperature Control and Air Humidity Monitoring System based on Arduino Uno. This study used Arduino Uno to control a DHT sensor input and PIR Sensor, if the temperature reads more than 28 °C and detected human movement by PIR sensor the relay is in active condition or fan life for 30 seconds. However, if the temperature is less than 28 °C the relay is off and the fan is off. An improvement of air conditiony controller could be increased by using more than 2 DHT 22 sensors. This works is aimed to improvement the accuracy of temperature and humidity based on fuzzy logic.

The accuracy of room air conditioner controllers can still be improved by increasing the number of temperature and humidity sensors. In this study used 4 DHT 22 Sensor with the aim

to increase the level of accuracy in detecting temperature and humidity due to uneven room temperature in order to control the controller air conditioner room.

## 2. Research Method

The air conditioning controller system is built using Arduino R3 control, 4 PIR sensors placed on each side aim to detect humans located in different places, 4 DHT 22 sensors are placed on each side in order to detect the temperature and humidity inside the room is uneven. The system is analyzed based on Fuzzy algorithm where temperature and humidity as input and fan blades are output. Then the system is simulated with MATLAB. The prototype model tested validate which is the results moreover of system and simulation analysis.

### 2.1. System Architecture

The hardware architecture is illustrated in Figure 1, while the software architecture in Figure 2.

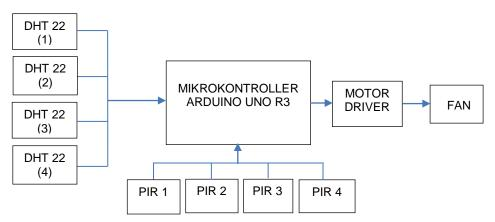


Figure 1. A Proposed System Model

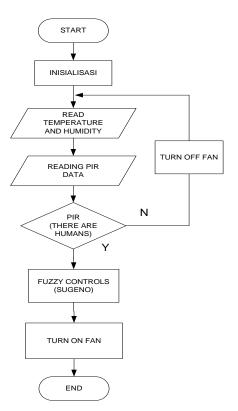


Figure 2. A Flowchart Proposed System

Figure 1 show, 4 (four) DHT 22 are used moreover, to conduct the present of human, 4 PIR sensor are use. Microcontroller is used provided signal processing which is works paralel with fuzzy logic algorithm. Motor driver is used to conduct result form the DHT 22 and microcontroller which able generate fan.

Figure 2 shows microcontroller reads from DHT 22 signal temperature and humidity. The measures value is averaged. Furthermore microcontroller also reads PIR sensors for present of humans. While PIR detected the presence, therefore averaging value and human presence are uses as fuzzy logic input. The fan automatically shut offf, if human presence is undetecable. The prototype awaitiy till PIR sensor has detect the presence of human.

#### 2.2. Fuzzy Controls

Sugeno is used for a four stages is required by output in Sugeno method : fuzzy inference system which is applied in used air conditioner controller. In Sugeno method to get the output required four stages are :

1. Fuzzification

- 2. Rules and inference
- 3. Rules Composition
- 4. Defuzzification

#### 1. Fuzzification

Temperature, humidity and human presence are uses to conduct fan speeds. However, instability of temperature and humidity is not steadey. Therefore, fuzzification is proposed. A membership of this fuzzy is showed table 1 and 2.

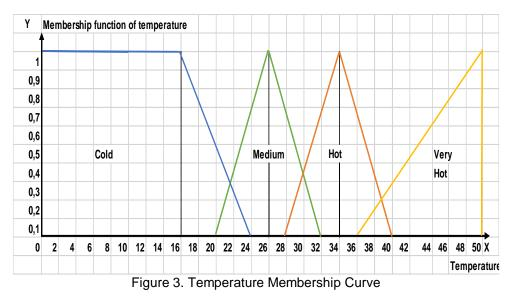
Table 1. Temperature Level Data					
cold	0 °C - 24 °C				
medium	20 º C - 32 º C				
heat	$28^{\circ}$ C - 40 $^{\circ}$ C				

Table 4. Tanan anatuma I augl Data

 Very hot
 36 ° C - 50 ° C

Table 2. Data Humidity Level						
Low humidity	0 % - 50 %					
Medium humidity	35 % - 80%					
High humidity	70% - 100%					

Based on temperature and humidity levels could be on table 1 and 2, performanced on to membeship curves.



JTI

.....

(1)

a. Membership Function of Cold Temperature : [4]

$$\mu \text{ cold } [\mathbf{x}] = \begin{cases} 1; & x \le 16\\ \frac{(24-x)}{(24-16)}; & 16 \le x \le 24\\ 0; & x \ge 24 \end{cases}$$

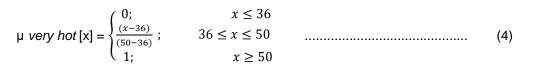
## b. Membership Function Medium Temperature:

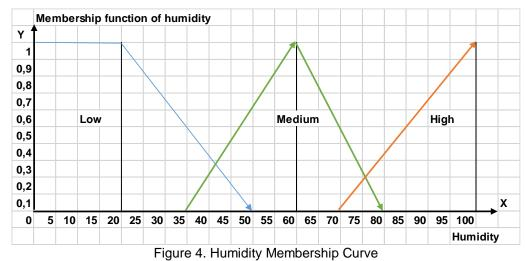
$$\mu \text{ medium } [\mathbf{x}] = \begin{cases} 0; & x \le 20 \text{ atau } x \ge 32 \\ \frac{(x-20)}{(26-20)}; & 20 \le x \le 26 \\ \frac{(32-x)}{(32-26)}; & 26 \le x \le 32 \end{cases}$$
(2)

c. Membership Function Heat Temperature:

$$\mu \text{ heat } [\mathbf{x}] = \begin{cases} 0; & x \le 28 \text{ atau } x \ge 40 \\ \frac{(x-28)}{(34-28)}; & 28 \le x \le 34 \\ \frac{(40-x)}{(40-34)}; & 34 \le x \le 40 \end{cases}$$
(3)

## d. Membership Function Very Hot Temperature :





a. Membership Function Humidity Low :

$$\mu \log \left[ x \right] = \begin{cases} 1; & x \le 20\\ \frac{(50-x)}{(50-20)}; & 20 \le x \le 50\\ 0; & x \ge 50 \end{cases}$$
(5)

# b. Membership Function Humidity medium :

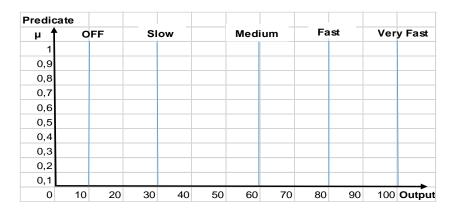
$$\mu \text{ medium } [\mathbf{x}] = \begin{cases} 0; & x \le 35 \text{ atau } x \ge 80\\ \frac{(x-35)}{(60-35)}; & 35 \le x \le 60\\ \frac{(80-x)}{(80-60)}; & 60 \le x \le 80 \end{cases}$$
(6)

c. Membership Function Humidity high :

$$\mu \text{ high } [x] = \begin{cases} 0; & x \le 70\\ \frac{(x-70)}{(100-70)}; & 70 \le x \le 100\\ 1; & x \ge 100 \end{cases}$$
Whereas fan output membership are:

Whereas fan output membership are :

Table 3. Fan Output Data				
Off fan (z1)	10			
slow fan (z2)	30			
Medium fan (z3)	60			
Fast fan (z4)	80			
Very fast fan (z5)	100			



# 2. Rules

### Figure 5. Output Membership Curve

Inference rules of AC controller could be setting according to Table 4. Table 4 Euzzy Rules For Controll Systems

		HUMIDITY						
		low	medium	High				
	cold	slow	slow	Off				
	medium	medium	slow	Off				
TEMPERATURE	hot	fast	medium	medium				
	Very hot	Very fast	Very fast	fast				

# 3. Inference

A fuzzy from fuzzification has become input for a rules that has been setup for fuzzy output [4].

There are three points that have to do, i.e : applied of fuzzy operator, rules, whole output compostions. Max-Min methode is uses in this works.

# **Fuzzy Operator Aplication**

There are 12 rule that have been establish based on data achieved which is useful in fuzzy application. Since the system consists of several rules, then reasoning (inference) is derived from the collection and correlation between rules. The method to be used in performing Fuzzy operator application process is MIN method.

The existing rules, the data has been entered as input data on the composition of the assessment in the previous stage after the application process Fuzzy operators included into some parts of the rules. The process is called aggregation process [4].

(7)

.....

**7**5

## Composition of All Rules

To process the composition of all Fuzzy output is done by using MAX method. If all propositions have been evaluated, the output will contain a fuzzy set that reflects the contribution of each proposition. In general can be written :

$$\mu sf [Xi] \leftarrow max (\mu sf [Xi], \mu kf [Xi])$$
(9)

with :

µsf [Xi] = membership value fuzzy solution rule i <sup>th</sup> µkf [Xi] = consequential membership value fuzzy rule i <sup>th</sup>

### 4. Defuzzification

Defuzzification on the Sugeno method is done by finding the averages value. [5]

 $Z = \frac{\sum_{i=1}^{n} \alpha_i Z_i}{\sum_{i=1}^{n} \alpha_i} \tag{10}$ 

with  $\alpha i$  is  $\alpha$  the i-predicate, and  $Z_i$  is the output of the i <sup>th</sup> rule antecedent.

### 3. Testing and Data Analysis

- The testing is experiences to investigate the performance metrics of proposed systems.
- To do processing the whole output fuzzy composition, Max method is deployed is the whole proposition has evaluated.
- Testing PIR sensor type KC HCSR 501
   In testing the PIR sensor under inactive conditions and testing the PIR sensor under active conditions is performed by moving the hand object within the area of the PIR sensor range.
   From the test the PIR sensor can be active after detecting human movement.
- 3. Testing Temperature and Humidity of DHT Sensor 22

Testing is done by comparing with different temperature. The comparator temperature sensor used is a temperature sensor type DS 1820. The test is performed on 4 DHT 22 sensors used on the prototype. Accuracy value is obtained by relative error calculation, in the percentage formulated : [6]

According accuracy performance metrics, Table 5 has shows the performance based on formula :

$$X = \frac{|X_{I} - X_{P}|}{X_{P}} \quad X \ 100 \ \%$$
 (11)

Information :

X = relative error (accuracy value) Xi = DHT sensor temperature value 22 Xp = sensor temperature value DS 1820

No	Termometer Digital	DHT 22				Αςςι	iracy		
	DS 1802	1	2	3	4	1	2	3	4
1	22,4	23,9	23,8	23,6	23,7	6,70	6,25	5,36	5,80
2	22,8	24,2	23,3	23,9	23,9	6,14	2,19	4,82	4,82
3	24,8	24,3	24,5	24,1	24,1	2,06	1,21	2,82	2,82

Table 5. Testing Temperature

76 🔳

Average	26,52	27,89	27,67	26,80	27,44	4,57	4,51	2,58	3,89
12	30,3	32	31,8	31,3	32	5,61	4,95	3,30	5,61
11	29,6	31,8	31,6	30,0	31,9	7,43	6,76	1,35	7,77
10	29,3	30,5	31,2	30	30,4	4,10	6,48	2,39	3,75
9	28,3	29,2	29,1	28,6	28,8	3,18	2,83	1,06	1,77
8	27,3	28,7	28,9	28,2	28,3	5,13	5,86	3,30	3,66
7	27,1	28,3	28,7	27,8	27,9	4,43	5,90	2,58	2,95
6	26,2	27,6	27,8	26,3	27,3	5,34	6,11	0,38	4,20
5	25,2	26,3	26,5	26,1	26,1	4,37	5,16	3,57	3,57
4	24,9	25,0	24,8	24,9	24,9	0,40	0,40	0,00	0,00

It is shows that average of the accuracy values is performed. Which is could be used for 1 testing accuracy and ranges of 1.99%. Therefore the accuracy of the DHT 22 sensor is good, it can be used for testing. Temperature comparative testing of DS and DHT 22 is showed on figure 7.

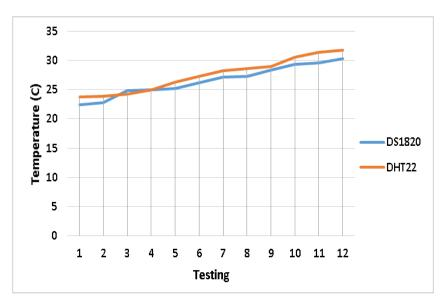


Figure 6. DS 1802 and DHT 22 Temperature Comparison Curves

The humidity test on DHT 22 was performed by the same method as in the temperature with the comparator is hygrometer. From the results of the measurements in table 4 below, it can be shown that average accuracy averaged is 3.21% and the ranges 2.49%, moreover the accuracy of DHT 22 sensor is perform well and could be used for testing.

No	Hygrometer	DHT 22 (%)				vgrometer DHT 22 (%) Accuracy				-
NO	(%)	1	2	3	4	1	2	3	4	
1	57	59,6	54,9	57,9	58	4,56	3,83	1,58	1,75	
2	57	60,1	55,4	58,4	58,5	5,44	2,89	2,46	2,63	
3	57	59,6	55,4	58,3	57,7	4,56	2,89	2,28	1,23	
4	56	59,2	55,3	58,1	57,5	5,71	1,27	3,75	2,68	

Table 6. Humidity Testing

■ 77

						L.			
5	63	62,8	57	62	60,7	0,32	10,53	1,61	3,79
6	62	62,6	57,2	61,9	60,4	0,97	8,39	0,16	2,65
7	61	62,1	57,9	61,3	59,8	1,80	5,35	0,49	2,01
8	60	61,3	56,4	60,6	59,3	2,17	6,38	1,00	1,18
9	65	67,1	61,4	65,8	65,2	3,23	5,86	1,23	0,31
10	66	67,5	62	66	66,6	2,27	6,45	0,00	0,91
11	77	81,5	76,3	81	79,6	5,84	0,92	5,19	3,38
12	77	83,1	76,1	81,8	80,8	7,92	1,18	6,23	4,94
Average	63,17	65,54	60,44	64,43	63,68	3,73	4,66	2,17	2,29

Humidity comparative of DHT 22 and hygrometer is showed on figure 8.

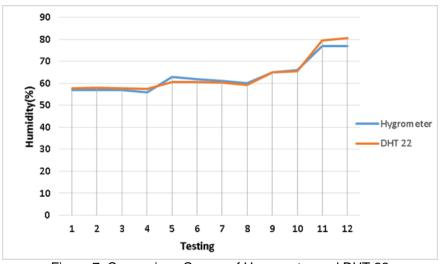


Figure 7. Comparison Curves of Hygrometer and DHT 22

#### 3.1. Motor Testing

In this test the motor used 12 Volt DC fan motor. Testing is done by varying the value of pulse width modulation (PWM). Where the design system of this prototype used 4 different PWM values.

Table 7. Motor Test Results						
NO	RESULT PWM	FAN				
1	70	Slow				
2	150	Medium				
3	200	Fast				
4	225	Very Fast				

# 3.2. Software Testing (Fuzzy System)

Fuzzy logic testing is performed to understand the fuzzy system process as automatic controlling of fan speed. This test is done by comparing the output value obtained through the calculation method, Matlab FIS Editor application, and arduino fuzzy program. Testing following method testing as follows :

1. Testing Fuzzu System with manual calculation.

If the data input of the temperature is 20 °C and humidity is 90%

Temperature = 20 °C	Humidity = 90 %
MF cold $=\frac{(24-20)}{(24-16)}$	= 0.5 MF low $= 0$
	MF medium = 0
MF medium = 0	$M \Box$ high $(90-70)$ 0.7
MF hot $= 0$	MF high $=\frac{(90-70)}{(100-70)}=0,7$
MF very hot = 0	

Fuzzy Rule Implications (MIN Method) :

LEMBAB→ SUHU ↓	RENDAH	SEDANG	TINGGI
DINGIN	Aturan 1.	Aturan 2.	Aturan 3.
	0	0	0,5
SEDANG	Aturan 4.	Aturan 5.	Aturan 6.
	0	0	0
PANAS	Aturan 7.	Aturan 8.	Aturan 9.
	0	0	0
SANGAT	Aturan 10.	Aturan 11.	Aturan 12.
PANAS	0	0	0

Tabel 8. Rule Of Implication Fuzzy

Fuzzy Rule Composition (MAX Method) : - Fan Speed output :

Fan S	Speed output :	
1.	Max Off Fan	= MAX (rule 3; rule 6) = MAX (0,5; 0)
2.	Max Slow Fan	= 0,5 = MAX (rule 1; rule 2; rule 5) = MAX (0; 0; 0)
3.	Max Medium Fan	= 0 = MAX (rule 4; rule 8; rule 9) = MAX (0; 0; 0)
4.	Max Fast Fan	= 0 = MAX (rule 7; rule 12) = MAX (0; 0)
5.	Max Very Fast Fan	= 0 = MAX (rule 10; rule 11) = MAX (0; 0) = 0

Defuzzification :

$$Z = \frac{(apred1 * Z1) + (apred2 * Z2) + (apred3 * Z3) + (apred4 * Z4) + (apred5 * Z5)}{apred1 + apred2 + apred3 + apred4 + apred5}$$

```
Ζ
```

$$=\frac{(Max off * 10) + (Max slow * 30) + (Max medium * 60) + (Max fast * 80) + (Max very fast * 100)}{Max off + Max slow + Max medium + Max fast + Max very fast}$$

 $z = \frac{(0.5 \times 10) + (0 \times 30) + (0 \times 60) + (0 \times 80) + (0 \times 100)}{(0.5 + 0 + 0 + 0)}$ = 10

2. Testing the fuzzy system with Matlab FIS editor If the data input of the temperature is 38 °C and humidity is 40%

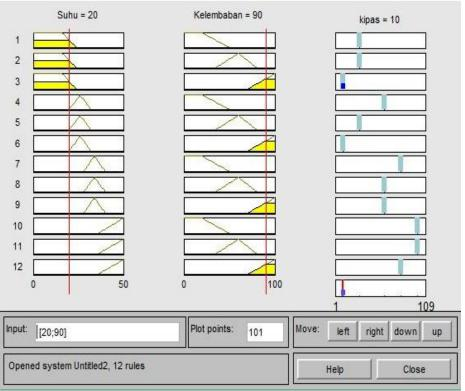


Figure 8. Testing the fuzzy system with Matlab FIS editor

3. Testing fuzzy system using arduino software that is displayed through serial monitor. If the input data temperature = 20 °C and humidity = 90%

	🥯 COM8 (Arduino/Genuino Uno)	-	Х	
			Kirim	
	suhu = 20.00C			٨
	kelembaban = 90.00%			
	nilai = 10.00			
(	suhu = 20.00C			
	kelembaban = 90.00%			
	nilai = 10.00			
	suhu = 20.00C			
	kelembaban = 90.00%			
	nilai = 10.00			
	suhu = 20.00C			
	kelembaban = 90.00%			
	nilai = 10.00			
	suhu = 20.00C			
	kelembaban = 90.00%			
	nilai = 10.00			
	Figure 9. Testing fuzzy system using arduino so	ftware		

Through testing methods that has been done, moreover output ratio of fuzzy system is obtained and showed on the table 9.

	Input D	Value			
No	Temperature	Humudity	Matlab	Program	Manual
_	(°C)	(%)	FIS	Arduino	Calculation
			Editor		
1	38	40	80	80	76,67
2	20	90	10	10	10
3	42	50	100	100	100
4	35	80	60	60	60
5	25	60	30	30	30

Table 9.	Comparison	of Fuzzy S	vstem Out	out Value
Tuble 0.	Companioon		youn Oul	

Shows, it is concluded that the program used on the prototype is in accordance with the desired fuzzy system.

#### 3.3. Prototype Testing

The first test is done by conditioning the PIR sensor in a state of inactivity (without movement), the test results can be seen in Figure 10.



#### Figure 10. Off Fan Condition

It is can be known the system will not work is, if the PIR sensor is not detected a movement. Further testing of the PIR sensor is conditioned by giving movement to the prototype.



#### Figure 11. Slow Play Fan

It is shows that the temperature input value is 28.8 °C and the humidity value is 84.7%, the temperature value shown in the prototype fulfills the function of the fuzzy temperate membership while in the moisture fulfills the function of moderate moisture membership in fuzzy. The defuzzification value is 17.71%, is it meets the rules (If temperatures are medium and humidity is moderate, then the fan goes rotates slowly). In subsequent tests the temperature and humidity are different. Testing can be seen in figure 12.

Temp	-	35.00	1	P	IR	
Humy		80.0%	I	<b>1</b> 6	÷	
Fan		Sedan9	I			
Defuz		60.00	I	II.	$\rightarrow$	

#### Figure 12. Medium Play Fan

The value of temperature test the is obtained 35.0 <sup>o</sup>C it is fulfilled the function of membership of hot fuzzy function and humidity value is 80.0% Therefore meet the value of

moderate fuzzy membership. Moreover the value of temperature and humidity has meet the rules (if the temperature is hot and humidity is moderate then the fan is midle spinning). The next test by giving different input from the previous test, the test results can be seen in Figure 13.

Temp		36.	70	-	P	IR
Huny		44.		1	₩e -	
Fan				I		
Defuz	::	64.	57	1	Ш÷÷	÷

#### Figure 13. Fast Play Fan

The value of temperature test obtained 36.7 <sup>o</sup>C it is fulfill function of membership of hot fuzzy function and humidity value is 44.7% so as to meet the value of low fuzzy membership, moreover the value of temperature and humidity has meet the rules (if the temperature of heat and low humidity then the fan spins fastly). The last test is to give conditions different from the previous test, the test results can be seen in Figure 14.

Temp	11 11	42.20	1	P	IE
Hume		50.7%			֥111
Fan		SatCet	I		
Defuz	=	100.00	1	删除	÷ III

Figure 14. Very Fast Play Fan

The value of temperature testing obtained 42.2 <sup>o</sup>C it is fulfilled function of the membership of the function of very hot fuzzy and humidity value is 50.7% Therefore meet the value of low fuzzy membership. Value of temperature and humidity has meet the rules (if the temperature is very hot and low humidity then the fan spinning very fast).

# 4. Conclusion

Based on the results of system testing and discussion of the development of fuzzybased air-cooling system control system design, it can be drawn some conclusions as follows :

- a. Fuzzy-based air conditioning control system using PIR and DHT 22 sensors is able to control the fan rotation according desired rules on fuzzy logic based on changes in the environment around the cooling machine.
- b. The investigation testing through manual testing, simulation testing and prototype testing show, that a proposed model able works performed.

#### 5. Recommendation

The proposed prototype system model could be deployed in real application.

# References

- [1] Sumardhi Sadi and Teguh Budiawan, 2016, Room Pending Control (Fan) with Fuzzy Logic Using Atmega 8535, LM 35 and PIR, TELKA, Vol.2, No.2, November 2016, pp. 94 ~ 105, ISSN (e): 2540-9123
- [2] Hadi Saputa, Implementation of Fuzzy Algorithm Making Energy Efficient Fan Based on emperature, Humidity and Motion, National Seminar on Information Technology and Multimedia, STMIK AMIKOM, 2017.
- [3] Hannif et al, 2016, Temperature Control and Arduino Uno Space Based Humidity Control System Using DHT 22 Sensor and PIR Sensor, National Seminar of Physics 2016, Physics Education Program and Faculty of Mathematics and Natural Sciences, Jakarta State University, SNF 2016-CIP-119.
- [4] Elin Haerani, Fuzzy Logic Control Analysis with COA (Center Of Area) Defuzzification Method, Bisector, MOM (Mean Of Maximum), LOM (Largest Of Maximum), and SOM (Smallest Of Maximum), Department of Informatics, State Islamic University Syarif Kasim

Riau, Jl. H.R. Soebrantas KM. 15 No. 155, Panam, Pekambaru.

- [5] Ami Hilda Agustin, Application of Fuzzy Sugeno Method to Determine Sales Price of Used Motorcycles, E-Journal of Mathematics Vol. 5 (4), November 2016, pp. 176-182, ISSN: 2303-1751.
- [6] Arief Hendra Saptadi, Comparison of Accuracy of Temperature and Humidity Measurements Between DHT Sensors 11 and DHT 22, Telkom High School Telematics Purwokerto, Journal of Infotel Vol. 6 No. November 2, 2014.
- [7] H. Nainggolan, M. Yusfi. Design of Temperature and Humidity Control Systems in Room by Using DC Motor, ATmega 8535 Microcontroller, Journal of Physics Unand. 2 (2013), p.1-5.
- [8] Minister of Health of the Republic of Indonesia. Decree of the Minister of Health of the Republic of Indonesia Number 48 / Menkes / PERMEN / IX / 2016 Regarding Occupational Safety and Health Standards Office Work, Jakarta (2016).
- [9] Subandi. Monitoring and Temperature Control Using GPRS Media on GSM Phones, Journal of Technoscientia Technology. 5 (2013), p. 207-210.
- [10] S. A. Nugroho. Room Temperature Detector with Manual Control Button Based on AT89S51 Microcontroller, National Informatics and Competitive Research Seminar FTI UNSA 2013. 2 (2013), p. 15-21.
- [11] Aris Andista Cahya Ramadhon, 2016, Design of Fuel-Drive Controller Using Fuzzy Logic Method and Image Processing, e-Proceeding of Engineering: vol.3, No. 1 April 2016, Page 28, Faculty of Electrical Engineering, Telkom University.
- [12] https: purnomosejati.wordpress.com/2011/08/25/mengenal-komunikasi-i2cinterintergrated-circuit/, accessed on November 29, 2017, 10:07
- [13] http://kl601.ilearning.me/2015/11/08/function-modules-modules-in-cmicrocontroller-2/, accessed on 29th November 2017, 11:20 pm
- [14] Fauzan Nusyura et al, Temperature Control On Laptop Processors Using Fuzzy Logic Control Based on Arduino Mega Microcontroller, Electrical Engineering Universitas Brawijaya, 2015.
- [15] Valerian Ezra Vyanza, Smart Door Design to Recognize Real Faces Based Image Processing Using Principal Component Analysis And Tempelate Matching Correlation, e-Proceeding: Vol.4, No.3, ISSN: 235-9365, December 2017, Prodi S1 Computer System, Faculty of Engineering, Telkom University.